SG01D-C18D

UVC-only SiC based UV photodiode $A = 0.5 \text{ mm}^2$



1/4

GENERAL FEATURES

Properties of the SG01D–C18D UV photodiode

- UVC-only sensitivity, compliant with DVGW W294 and DIN 19294
- PTB reported high chip stability
- Active Area A = 0.5 mm²
- Uses a diffuser to produce a Lambertian response over the aperture
- TO18 hermetically sealed metal housing, 1 isolated pin and 1 case pin
- 10 μ W/cm² peak radiation results a current of approx. 0.9 nA

About the sglux SiC UV photodiodes

SiC provides the unique property of extreme radiation hardness, near-perfect visible blindness, low dark current, high speed and low noise. These features make SiC the best available material for visible blind semiconductor UV detectors. By standard our SiC detectors can be permanently operated at up to 170°C. A 350°C version is available. The temperature coefficient is also low, < 0.1%/K. Because of the low noise (dark current in the fA range), very low UV irradiance can be measured reliably. Please note that this device needs an appropriate signal transducer (see typical circuit on page 3). The photodiodes are available with seven different active chip areas from 0.06 mm² up to 36 mm². Standard version is broadband UVA-UVB-UVC. Four filtered versions lead to a tighter sensitivity range. All photodiodes have a hermetically sealed metal housing (TO type), either a 5.5 mm diameter (TO18) or 9.2 mm (TO5) Further option is either a 2 pin header (1 isolated, 1 grounded) or a 3 pin header (2 isolated, 1 grounded) as well as the SG03 series for vacuum UV measurement below 200 nm or the 6H series for enhanced UVA sensitivity range, SMD packaged photodiodes, and photodiodes with circular active are for a more homogenous field of view.

NOMENCLATURE

SG01

S, D, L, F, XL	nothing, A, B, C, C-LED or E	18, 18ISO90, 18S, 5, 5ISO90	nothing, Lens, D	
Chip area	Spectral response	Housing	Special	
S 0.06 mm ²	nothing = broadband $\lambda_{max} = 280 \text{ nm}$ $\lambda_{S10\%} = 221 \text{ nm} \dots 358 \text{ nm}$	18 2-pin TO18 housing, h = 5.2 mm, 1 pin isolated, 1 pin grounded	Lens with concentrating lens, TO5 only	
D 0.50 mm²	A = UVA $λ_{max} = 331 \text{ nm}$ $λ_{S10\%} = 309 \text{ nm} \dots 367 \text{ nm}$	1815090 3-pin TO18 housing, h = 5.2 mm, 2 pins isolated, 1 pin grounded	tens, ros only	
L 1.00 mm ²	B = UVB $λ_{max} = 280 \text{ nm}$ $λ_{S10\%} = 231 \text{ nm} \dots 309 \text{ nm}$	185 2-pin TO18 housing, h = 3.7 mm, 1 pin isolated, 1 pin grounded	D with diffuser for cosine FOV	
F 1.82 mm ²	C = UVC $\lambda_{max} = 275 \text{ nm}$ $\lambda_{S10\%} = 225 \text{ nm} \dots 287 \text{ nm}$	5 2-pin TO5 housing, h = 4.3 mm for broadband; h = 6.7 mm for filtered UVA, UVB, UVC, UVI		
XL 7.60 mm²	E = UV-Index spectral response according to ISO 17166	51SO90 3-pin TO5 housing, h = 4.2 mm, 2 pins isolated, 1 pin grounded		

sg_{LUX} GmbH | Richard-Willstätter-Str. 8 | D–12489 Berlin | Tel. +49 30 5301 5211 | welcome@sglux.de | www.sglux.de Rev. 7.0 Our company is subject to quality management according to ISO9001:2015 - TÜV Rheinland certificate number 011002300303.

SG01D-C18D

UVC-only SiC based UV photodiode $A = 0.5 \text{ mm}^2$

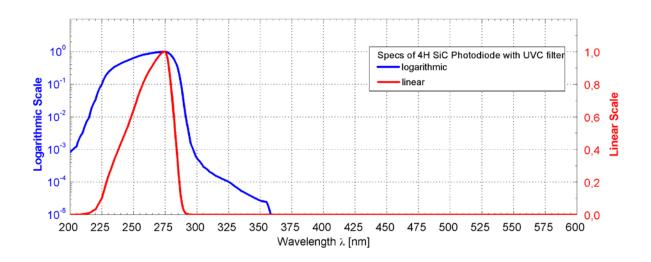


2/4

SPECIFICATIONS

Parameter	Symbol	Value	Unit
Spectral Characteristics			
Typical Responsivity at Peak Wavelength	S _{max}	0.02	AW -1
Wavelength of max. Spectral Responsivity	λ_{max}	275	nm
Responsivity Range (S=0.1*S _{max})	-	225 287	nm
Visible Blindness (S _{max} /S _{>405nm})	VB	> 10 ¹⁰	-
General Characteristics (T=25°C)			
Active Area	Α	0.5	mm²
Dark Current (1V reverse bias)	ld	1.7	fA
Capacitance	С	125	pF
Short Circuit (10 µW/cm² at peak)	lo	0.9	nA
Temperature Coefficient	T _c	< 0.1	%/K
Maximum Ratings			
Operating Temperature	T _{opt}	-55 +170	°C
Storage Temperature	T _{stor}	-55 +170	°C
Soldering Temperature (3s)	T _{sold}	260	°C
Reverse Voltage	V _{Rmax}	20	V

NORMALIZED SPECTRAL RESPONSIVITY



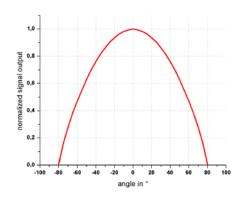
sgLux GmbH | Richard-Willstätter-Str. 8 | D–12489 Berlin | Tel. +49 30 5301 5211 | welcome@sglux.de | www.sglux.de Rev. 7.0 Our company is subject to quality management according to ISO9001:2015 - TÜV Rheinland certificate number 011002300303.

SG01D–C18D UVC-only SiC based UV photodiode A = 0.5 mm²



3/4

FIELD OF VIEW

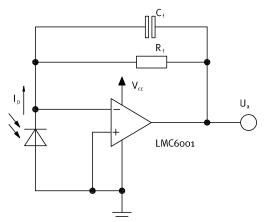


Measurement Setup:

lamp aperture diameter: 10 mm distance lamp aperture to second aperture: 17 mm second aperture diameter: 10 mm distance second aperture to detector: 93 mm

pivot level = top surface of the photodiode window

TYPICAL CIRCUIT



DRAWINGS

Calculations and Limits:

 $U_a = I_p x R_f = o \dots \sim V_{cc}$

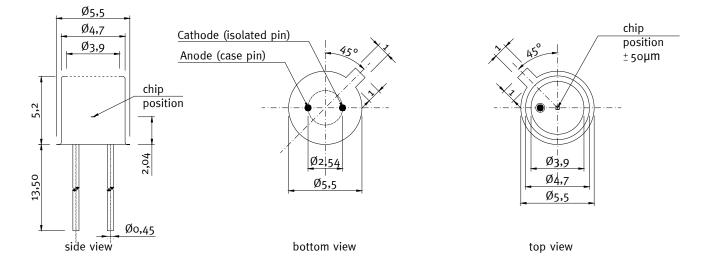
U_{a,max} depends on load and amplifier type

 $\begin{array}{l} R_{f} = \mbox{10} k\Omega \ ... \ \sim \ \mbox{10} G\Omega, \ C_{f} \geq \mbox{3pF} \\ \mbox{Recommendation:} \ R_{f} x \ C_{f} \geq \mbox{10}^{-3} s \\ I_{p,max} = U_{a,max} \ \div \ R_{f} \end{array}$

Bandwidth = DC ...

$$\frac{1}{2\pi \times R_f \times C_f}$$

Example: $I_p = 20$ A, $R_r = 100 M\Omega$, $C_r = 100 \text{ pF}$ $U_a = 20 \times 10^9 \text{ A} \times 100 \times 10^6 \Omega = 2 \text{ V}$



sg*LUX* GmbH | Richard-Willstätter-Str. 8 | D–12489 Berlin | Tel. +49 30 5301 5211 | welcome@sglux.de | www.sglux.de Rev. 7.0 Our company is subject to quality management according to ISO9001:2015 - TÜV Rheinland certificate number 011002300303.

SG01D-C18D

UVC-only SiC based UV photodiode A = 0.5 mm²





APPLICATION NOTE FOR PHOTODIODES

For correct reading of the photodiode the current (and NOT the voltage) must be analyzed. This requires a short circuiting of the photodiode. Usual approaches are using a **Picoamperemeter** or a **transimpedance signal transducer** circuit as shown on page 3.

UPGRADE TO A TOCON OR A PROBE



- **TOCONs = UV sensors with integrated signal transducer**
- SiC based UV hybrid detector with signal transducer (0–5V output), no additional amplifier needed, direct connection to controller, voltmeter, etc.
- Measures irradiance from 1.8 pW/cm² up to 18 W/cm²
- UV broadband, UVA, UVB, UVC or Erythema measurements



Miniature housing with M12x1 thread for the TOCON series

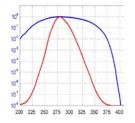
- Optional feature for all TOCON detectors
- Robust stainless steel M12x1 thread body, supply voltage 7...24 V
- Integrated sensor connector (Binder 4-Pin plug) with 2m connector cable
- Easy to mount and connect, increased EMC safety



UV probes

- Different housings e.g. with cosine response or water pressure proof
- Different electronic outputs configurable (voltage, current loop, USB, Modbus, CAN)
- Good EMC safety for industrial applications

CALIBRATION SERVICE



- PTB traceable calibrations and measurements:
- Calibration of sensors for irradiance measurements
- Calibration of UV sensors on discrete wavelengths
- Determination of a specific spectral sensor responsivity